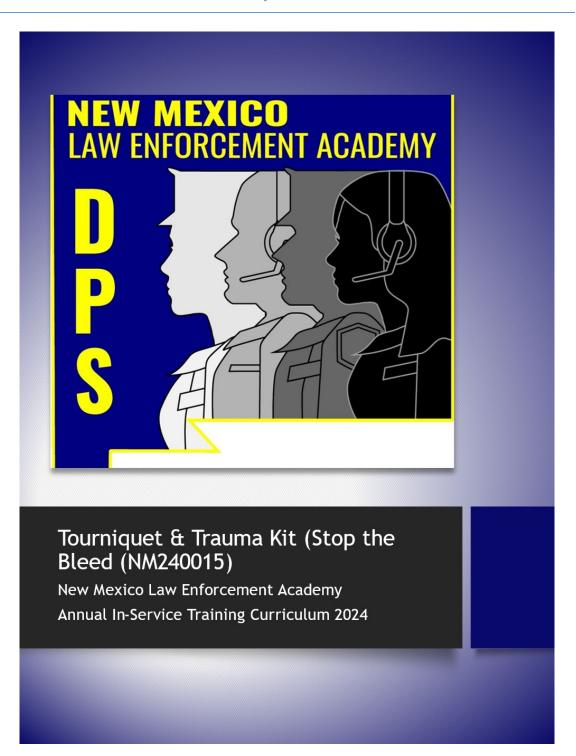
Lesson Plan / Instructor Guide



COURSE TITLE:

2024-2025 In-Service Tourniquet & Trauma Kit (Stop the Bleed)

TERMINAL LEARNING OBJECTIVE:

To refresh prior knowledge, skills and abilities in how to control a life-threatening bleed.

ENABLING LEARNING OBJECTIVES:

- 1. LOCATE AND INDENTIFY A MAJOR BLEED
- 2. STOP THE BLEED BY DIRECTOR PRESSURE, WOUND PACKING AND TOURNIQUET APPLICATION

INSTRUCTIONAL METHODS:

Discussion, lecture, practical application

HANDOUTS:

Lesson Plan

COURSE DURATION:

30 MINUTES

CURRICULUM REFERENCES:

Bleeding Control – Stop the Bleed Course

EQUIPMENT, PERSONNEL, AND SUPPLIES NEEDED:

Training equipment

TARGET AUDIENCE:

Certified Police Officers

INSTRUCTOR RATIO:

1:10

EVALUATION STRATEGY:

Demonstration of necessary skills

AUTHOR &ORIGINATION DATE:

REVISION / REVIEW DATE(S):

1/28/22

REVISED / REVIEWED BY:

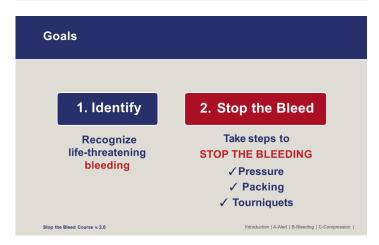
NMLEAB

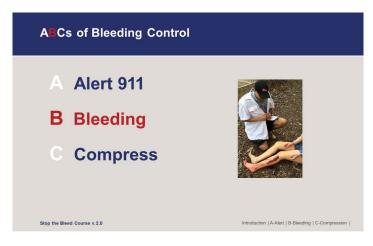
Course Content:

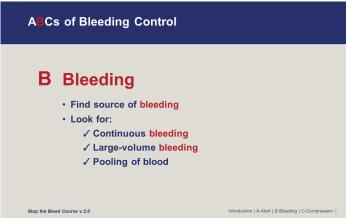
A. Introduction

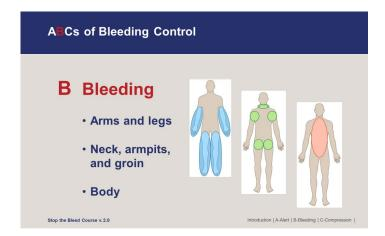








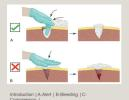




ABCs of Bleeding Control

C Compress - Packing

- For large wounds, superficial pressure is not effective
- If bleeding is from a deep wound, pack gauze tightly into the wound until it stops the bleeding; hold pressure until help arrives



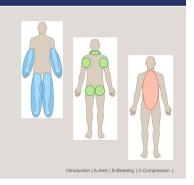
Stop the Bleed Course v. 2.0

ABCs of Bleeding Control

C Compress - Packing

- Arms and legs
- Neck, armpits, and groin
- Body

Stop the Bleed Course v. 2.0



ABCs of Bleeding Control

C Compress - Tourniquet

- Apply 2 to 3 inches above wound
- Do not place over the elbow or knee
- Tighten tourniquet until bleeding stops
- Do NOT remove the tourniquet

Stop the Bleed Course v. 2.0

Introduction | A-Alert | B-Bleeding | C-Compression |



Practical Application:

Students should practice direct pressure and wound packing on a simulated maniquin.

Students should then practice the application of a tourniquet on another's arm and leg.

Students should then practice a self application on an arm and leg.

Students should then demonstrate the ability to apply a tourniquet to their strong arm in under 2 minutes.

COURSE AUDIT

PRIMARY INSTRUCTOR:
SECONDARY INSTRUCTOR:
SUPPORT STAFF:
DATE(S)/ TIME(S) OF INSTRUCTION:
LOCATION OF INSTRUCTION:
RECOMMENDED CURRICULUM CHANGES: Identify inaccurate information, outdated information, new information to be added to update material, etc. (Use additional pages if necessary)

ADDITIONAL INICTOLICTOR COMMACNITO, US	aution of the course content was not accounted finding to the	
ADDITIONAL INSTRUCTOR COMMENTS: (If any portion of the course content was not presented, indicate the specific content here)		
specific content fiere)		
Alternative curriculum was taught.		
Accreditation number of alternative curriculum:		
, tool culture in manager of alternative culties	33.3	
	SIGNATURE DATE	
Primary Instructor		
Reviewed by Program Coordinator		
Reviewed by		
Reviewed by Director/Chief or Designee		